PAS 200 HFS T4F PD

Diesel - Qmax 3,740 US gpm- Hmax 164ft



PAS HF - Vacuum prime centrifugal pumps

The pump system consists of a centrifugal pump and a separator, which enables air to be separated from the liquid and be sucked by a vacuum pump - making automatic priming possible. Even with suction heights of several feet the machine rapidly evacuates the air from the suction pipe and starts to pump. Additionally, thanks to the semi-open impeller, the PAS HF range is also suitable for pumping liquids with solids in suspension.

Applications

The PAS 200 HF Atlas Copco pump is designed to withstand toughest applications and delivers best in class pumping efficiency. One of the most common area of utilization is the Construction dewatering and municipal market segment where reliability, serviceability and versatility is the key to provide a customized solution. Other suitable applications can be found within the Industry, Mining or Oil & Gas segment. Atlas Copco pumps are packed with features that not only meet, but exceed the needs of our customers.

Benefits

Efficiency

The 12" impeller with 75% efficiency at B.E.P. provides best pumping result with minimal efforts

Solids handling

Semi-open impeller type with solids handling capability of 3" for trouble free operation

Easy maintenance

Hinged cover for direct access to the impeller and pump volute

Polyethylene Fuel tank

Corrosion-free PE tank provides longer lifetime and avoids tank cleaning due to oxidation





Product Reference

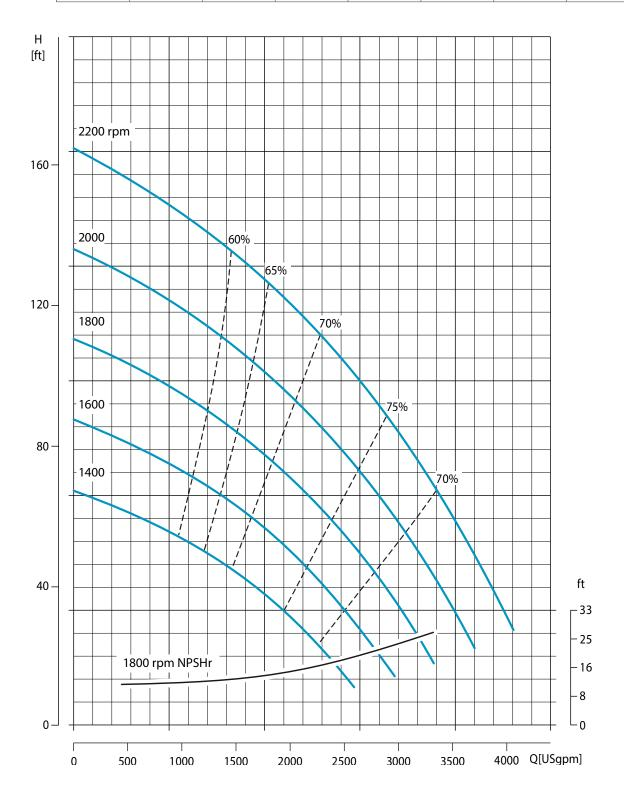
PAS 200 HFS T4F PD

Performance curves

Test according to UNI EN ISO 9906 standard - level 2B Test liquid: clean water, density 62.43 lb/ft3 (8.345 lb/gal)

Losses from priming system and check valve not included

Speed	Impeller Dia.	Style	Solids Dia.	Ns	Suction	Discharge	No. Vanes	
Various	12" / 300 mm	Semi-open	3" / 76 mm	2200 rpm	8" / 200 mm	8" / 200 mm	2	







Product Reference 2

PAS 200 HFS T4F PD

Technical data

Pump

Model	PAS 200HFS T4F
Qmax	3740 USgpm
Hmax	164 ft
Q max eff.	2900 USgpm
Eff. max	75 %
Suction port	8" Flange - 150# ANSI
Delivery port	8" Flange - 150# ANSI
Impeller type	Semi-open, 2 vane
Impeller diameter	12"
Solids handling	3"
Material	
Casing	EN-GJL-200 cast iron
Impeller	EN-GJS-500 cast iron
Wear Plates	EN-GJL-200 cast iron
Shaft	39NiCrMo4 steel
Mechanical Seal faces	Tungsten carbide / Tungsten carbide
Elastomers	VITON
Check Valve	ASTM A536 ductile iron + NBR rubber flap
Separator	EN-GJL-200 cast iron

Priming system

Vacuum pump	
Vacuum pump type	Diaphragm
Nominal air capacity	29.6 cfm
Max vacuum	- 26.6 inHg
Drives	Link belt

Engine

Make	Perkins
Model	904J-E36TA
Туре	Diesel turbo common rail
Displacement	3.6 Liter (220in ³)
No. cylinders	4
Cooling	Liquid with radiator
Rpm type	Variable
Max operating speed	2.200 rpm
US emissions	EPA Tier 4F
Starting	Electric
Engine system voltage	12 V
Engine Power rating	100 HP

Control panel

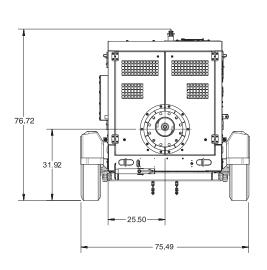
Model	PW 1000
	Manual operation
	Automatic operation: start-stop with transducers or floats
	FleetLink Optional

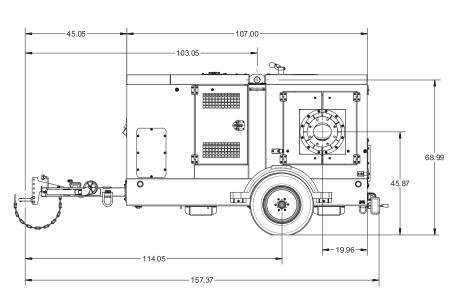
Arrangement

Arrangement		
Technical data		
Material	ASTM A36 steel	
Coatings	Polyester powder, average thickness of 3 MIL	
Features	Lifting beam, PE-Fuel tank and Fender, Sound attenuated	
Battery	Acid charge Pb-Ca maintenance free, 12 V - 1300 CCA	
Fuel tank capacity	90 USG Net Volume	
Fuel consumption	5.2 US Gal/hr @2200 rpm @BEP	
Dry weight	4750 lbs	
Wet weight	5420 lbs	

Dimensional drawing

[in]









Product Reference